

ST. ANNE'S COLLEGE OF ENGINEERING AND TECHNOLOGY

(Approved by AICTE, New Delhi. Affiliated to Anna University, Chennai) ANGUCHETTYPALAYAM, PANRUTI – 607 106.

# 3.1.1 Grants received from Government and non-governmental agencies for research projects, endowments in the institution during the last five years (INR in Lakhs)

Academic Year 2021-2022

| Name of the<br>research<br>project/<br>endowment   | Name of the<br>Principal<br>Investigator/Co-<br>investigator | Department<br>of Principal<br>Investigator | Year<br>of<br>Award | Amount<br>Sanction<br>ed | Duration<br>of the<br>project | Name of the<br>Funding<br>Agency   | Type<br>(Government/<br>non-<br>Government) |
|--|--|--|---------------------|--------------------------|-------------------------------|--|---|
| Saline Water<br>level<br>Monitoring<br>using Lora<br>Technology  | Dr. S. Anita   | ECE  | 2022                | 0.075                    | 6 months                      | Tamilnadu<br>State<br>Council for<br>Science and<br>Technology<br>(TNSCST) | Government                                  |
| Electrical<br>discharge<br>coating of<br>aluminium<br>alloy using<br>WS2/Cu<br>green compact<br>electrode(EM<br>E-063) | Mr. K. Shanmuga<br>Elango                                    | ME   | 2022                | 0.075                    | 6 months                      | Tamilnadu<br>State<br>Council for<br>Science and<br>Technology<br>(TNSCST) | Government                                  |

Rhender

Dr.R.AROKIADASS, M.E., Ph.D., Principal, St.Anne's College of Engineering & Technology. ANGUCHETTYPALAYAM, Siruvathur-(Post), Panruti-(T.k), Cuddalore-(Dist), Pin: 607 110.



தமிழ்நாடு அறிவியல் தொழில்நுட்ப மாநில மன்றம் TAMIL NADU STATE COUNCIL FOR SCIENCE AND TECHNOLOGY (Established by Government of Tamilnadu) Directorate of Technical Education Campus, Chennai – 600 025 Ph : 044-22301428, Telefax : 044-22301552 www.tanscst.nic.in

)r R Srinivasan, M.Sc., Ph.D., F.I.C.S., M.A.C.S.(USA)., /lember Secretary

#### r.No.TNSCST/SPS/2021-2022/

11.03.2022

The Principal St.Anne's College of Engineering and Technology Suddalore-607 106

Sir/Madam,

0

Sub: TNSCST - Student Project Scheme (2021-2022) - approval intimation-grant release- reg.

\*\*\*\*\*

With respect to the above scheme, the list of projects approved by the State Council is enclosed along with erms and conditions. You are requested to adhere to terms and conditions such as submission of UC and seminar paper in time.

| No | Guide Name and             | Title of the Project            | Students Name  | Project  | Amount |
|----|----------------------------|---------------------------------|----------------|----------|--------|
|    | Institutional Address      |                                 |                | Code     |        |
| 1  | Dr.S.Anita                 | Saline level monitoring system  | R.Sineka,      | EEE-1418 | 7500/- |
| /  | Associate Professor,       | using LoRa technology           | R.Preethi,     |          |        |
| V  | Department of ECE          |                                 | G.Parameswari, |          |        |
|    | St.Anne's College of       |                                 | S.Krishna      |          |        |
| •  | Engineering and            |                                 | Dharshini      |          |        |
|    | Technology                 |                                 |                |          |        |
|    | Cuddalore-607 106          |                                 |                |          |        |
| 2  | Mr.K.Shanmuga Elango       | Electrical Discharge Coating Of | R.Arun Prakash | EME-063  | 7500/- |
|    | Associate Professor, Dept. | Aluminium Alloy Using           | J.Arokia Tony  |          |        |
|    | of Mechanical Engineering  | WS2/Cu Green Compact            | Play           |          |        |
|    | St.Anne's College of       | Electrode                       |                |          |        |
|    | Engineering and            |                                 |                |          |        |
|    | Technology                 |                                 |                |          |        |
|    | Cuddalore-607 106          |                                 |                |          |        |

Herewith enclosed the cheque for the approved grant and disburse the grant to the concerned students through the guides at the earliest.

Kindly send the utilisation certificate (format enclosed) and seminar paper (Ref.T&C-No.5&6) on completion of the project.

Thanking you,

Yours faithfully,

Member Secretary

Encl: a) Terms & Conditions (T&C)

- b) Format of Utilisation Certificate (UC)
- c) Cheque for Rs. 15,000/- No:409456 dt:11.03.2022

Copy to: The individual guides



தமிழ்நாடு அறிவியல் தொழில்நுட்ப மாநில மன்றம் TAMIL NADU STATE COUNCIL FOR SCIENCE AND TECHNOLOGY (Established by Government of Tamilnadu) Directorate of Technical Education Campus, Chennai – 600 025 Ph : 044-22301428, Telefax : 044-22301552 www.tanscst.nic.in

Dr.R Srinivasan, M.Sc., Ph.D., F.I.C.S., M.A.C.S.(USA)., Member Secretary

#### Lr No.TNSCST/SPS/2021-2022/

11.03.2022

To

The Principal St.Anne's College of Engineering and Technology Cuddalore-607 106

Sir/Madam,

# Sub: TNSCST - Student Project Scheme (2021-2022) - approval intimation-grant release- reg.

\*\*\*\*\*

With respect to the above scheme, the list of projects approved by the State Council is enclosed along with terms and conditions. You are requested to adhere to terms and conditions such as submission of UC and seminar paper in time.

| lsie. | Guide Name and<br>Institutional Address   | Title of the Project  | Students Name   | Project<br>Code | Amount |
|-------|---|---|---|-----------------|--------|
| 1     | Dr.S.Anita<br>Associate Professor,<br>Department of ECE<br>St.Anne's College of<br>Engineering and<br>Technology<br>Cuddalore-607 106                         | Saline level monitoring system<br>using LoRa technology                                       | R.Sineka,<br>R.Preethi,<br>G.Parameswari,<br>S.Krishna<br>Dharshini | EEE-1418        | 7500/- |
| 2     | Mr. K.Shanmuga Blango<br>Associate Professor, Dept.<br>of Mechanical Engineering<br>S.Anne's College of<br>Engineering and<br>Technology<br>Cuddalore-607 106 | Electrical Discharge Coating Of<br>Aluminium Alloy Using<br>WS2/Cu Green Compact<br>Electrode | R.Arun Prakash<br>J.Arokia Tony<br>Play                             | EME-063         | 7500/- |

Herewith enclosed the cheque for the approved grant and disburse the grant to the concerned students through the guides at the earliest.

Kindly send the utilisation certificate (format enclosed) and seminar paper (Ref.T&C-No.5&6) on completion of the project.

Thanking you,

Yours faithfully,

A. V. R. L.

Member Secretary.

Encl. a) Terms & Conditions (T&C)

b) Format of Utilisation Certificate (UC)

c) Cheque for Rs. 15,000/- No:409456 dt:11.03.2022

Copy to: The individual guides



PROPOSAL FOR THE GRANT

01



# **STUDENT PROJECT SCHEME (TNSCST)**

on

# "Saline Level Monitoring System using LoRa Technology"

Submitted to

# TAMILNADU STATE COUNCIL FOR SCIENCE AND TECHNOLOGY

# DOTE CAMPUS,

CHENNAI - 600 025.

Submitted by

SINEKA R PREETHI R PARAMESWARI G KRISHNA DHARSHINI S

**Department of Electronics & Communication Engineering** 



# **ST. ANNE'S**

College of Engineering and technology

(An ISO 9001:2015 Certified Institution) Approved by AICTE New Delhi & Affiliated to Anna University Chennai Anguchettypalayam, Panruti Taluk, Cuddalore –607 106, Tamilnadu, India

## STUDENT PROJECT PROPOSAL

| 1 | Name of the Student(s)<br>One valid e-mail id  | • 9             | SINEKA R,<br>PREETHI R,<br>PARAMESWARI G,<br>KRISHNA DHARSHINI S<br>(ece@stannescet.ac.in)  |
|---|--|-----------------|---|
| 2 | Name of the Guide<br>Department/Designation<br>Institutional Address<br>Phone No. & Mobile No.   | :               | Dr. S. Anita<br>Associate Professor,<br>St. Anne's College of Engineering and<br>Technology,<br>Anguchettypalayam,<br>Panruti Taluk, Cuddalore District,<br>Pincode – 607 106.<br><b>Ph:</b> 8668083982 |
| 3 | Project Title  | ,<br>UK         | Saline Level Monitoring System<br>usingLora Technology  |
| 4 | Sector in which your Project Proposal is to be considered  | ) (<br>;<br>] [ | Engineering & Technology  |
| 5 | Project Details  | :               | Attached separately with this form  |
| 6 | Has a similar project been carried out in your college/elsewhere? If so furnish details of the previous project and highlight the improvements suggested in the present one. | 2               | No  |

# CERTIFICATE

This is to certify that **SINEKA R, PREETHI R, PARAMESWARI G, KRISHNADHARSHINI** Sis a bonafide final year student of P.G. Science / U.G. Engineering / P.G. professional courses of our college and it is also certified that two copies of utilization certificate and final report along with seminar paper will be sent to the Council after completion of the project by the end of April 2022.

Signature of

Signature of the H

9121

Signature of the Principal/ Head of the Institution Dr.R.AROKIADASS, M.E., Ph.D., Principal,

N.B.: 2 copies of the proposals are to be submitted through proper channel to The Member Secretary, TNSCST, DOTE Campus, Chennai - 600 025 on or before 17. September 2021, 5.00PM Siruvathur-(Pest), Panruti-(T.K), Cudalore-(Dist), Pin: 607 110.

# **Project Details**

### **1.1INTRODUCTION**

Every human life has infinite value. Therefore, their lives must be protected in all the ways possible and it should not be taken for granted. The active living of human life is threatened by various factors due to the amplified death rate. It is mandatory to protect the lives of the people. In recent years, there is a rapid growth in the medical sector due to the technological advancements which assures speedy recovery of patients in the hospitals. Beyond multiple treatments available in hospitals, Saline Therapy is one of the most important treatments that many patients receive. So, when saline is catered to the patients, it has to be monitored by a doctor, a caretaker, or a nurse. But due to the busy schedule, negligence and inattentiveness of doctor and nurse in monitoring the saline level leads to critical condition like reverse flow of patients' blood into the saline tube. This critical condition harm a patient to highly and even leads to death in many hospitals.

Hence, the system is designed to control and monitor the saline level remotely by using Lora (Long Range) Technology. It is a low power wide area network where the saline level is observed up to 10km range. The proposed system continuously monitors the weight of the saline bottle with the help of a load sensor and it is converted into saline level. The saline level reaches to a threshold limit (10% of saline) it automatically switches off the flow with the help of the solenoid valve connected to the saline bottle. The notification is also sent to the person in charge with the help of the Lora Module (Ra-02).

The system utilizes the wide area with low power and offers high accuracy even in the remote area where the internet is not available. This is the first time the Lora technology is deployed in the medical sectors.

# **1.2 OBJECTIVES**

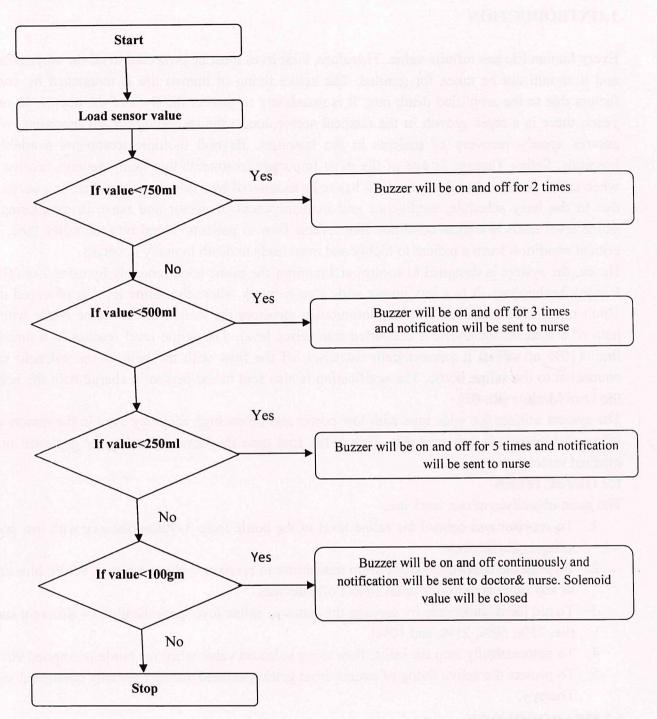
The main objectives of our work are,

- 1. To monitor and control the saline level of the bottle from 3–12km distance with low power using LoRa devices.
- 2. To send the data successfully from transmitter to receiver without internet, Wi-Fi, blue-tooth or any other technology apart from LoRa devices.
- 3. To aid the doctor/nurse by sending the status of saline level periodically in 4 different stages (i.e. 75%, 50%, 25%, and 10%).
- 4. To automatically stop the saline flow using solenoid value when the bottle is emptied 90%.
- 5. To protect the active living of patient from getting harmed during manually controlled saline Therapy.

### **1.3 METHODOLOGY**

The proposed system is designed to control the saline level automatically using Low power long range technology called LoRa. The Load cell sensor is connected to the weight sensor amplifier module (HX711) which is used to measure the weight of the saline bottle. The measured weight is sent to the microcontroller (Arduino UNO R3) module where the weight in grams is converted into milliliters (indicates level of saline) and it is transmitted to the receiver module using RA02 LoRa Module. When the transmitted value is less than 750ml, 500ml, 250ml, the notification will be sent to doctor/nurse. In addition, the LCD module will display the current level of saline and it will be notified by the buzzer. When the level is reduced below 100 ml then the solenoid value which is connected to the saline tube is closed, thereby the critical condition like reverse flow of patients' blood into the saline tube is eliminated.

# **1.4 FLOW CHART:**



# **1.5 WORK PLAN**

| S.No | Timeline  | Work to be carried out  |
|------|---|---|
| 1    | Dec. $1^{st} - 31^{st}$ , 2021                    | Learning the basics of Arduino, Lora module and saline bottle |
| 1.   | Dec. $1 - 31$ , 2021                              | along with literature review                                  |
| 2    | のない「白色」の語いやは                                      | Interfacing Load Cell & Weight sensor amplifier module with   |
| 2.   | Jan.1 <sup>st</sup> – Feb. 5 <sup>th</sup> , 2022 | Arduino Uno   |
|      | (3) I sin eoribhe as air an                       | Interfacing LCD & Lora Module with Arduino Uno                |
|      |   | Interfacing LCD Module with Arduino Uno                       |
| 3.   | Feb 6 <sup>th</sup> -Feb 20 <sup>th</sup> , 2021  | Adding input switches at transmitter end for calibrating the  |
|      | an olim has a legation, in s                      | Load cell value   |
| 4.   | Feb 21 <sup>th</sup> -Feb 25 <sup>th</sup> , 2021 | Write a program to Convert the weight value into Milliliters  |

| 5. | Feb 26 <sup>th</sup> -Mar 20 <sup>th</sup> , 2021 | Designing the transmitter and receiver module separately and check the working of the model. |
|----|---|--|
| 6. | Mar 21 <sup>st</sup> –Mar 23 <sup>rd</sup> , 2021 | Final calibration and product development  |

## **1.6 BUDGET**

| S.No. | Component Name                        | Quantity | Unit Cost  | Cost  |
|-------|---------------------------------------|----------|------------|-------|
| 1     | RA02 LoRa Module Long Range Wireless  | 4        | 70(        | 0004  |
|       | Module 433Mhz                         | 4        | 706        | 2824  |
| 2     | Wireless Gain Antenna                 | 4        | 250        | 1000  |
| 3     | Buzzer                                | 2        | 50         | 100   |
| 4     | Adaptor(12V/1A)                       | 2        | 140        | 280   |
| 5     | LCD Display                           | 2        | 130        | 260   |
| 6     | Breadboard                            | 4        | 80         | 320   |
| 7     | Arduino UNO R3 Development Board      | 2        | 700        |       |
|       | ATMEGA16U2 ATMEGA328P (DIP)           | 3        | 700        | 2100  |
| 8     | Programmer Cable                      | 2        | 80         | 160   |
| 9     | Jumper Wires                          | 130      | 5          | 650   |
| 10    | I <sup>2</sup> C module               | 2        | 80         | 160   |
| 11    | Load Cell with HX711 amplifier Module | 2        | 420        | 840   |
| 12    | Relay 2Channel(SSD)                   | 2        | 210        | 420   |
| 13    | Solenoid Valve                        | 2        | 250        | 500   |
| 14    | Board                                 | 2        | 150        | 300   |
| 15    | Push Button                           | 10       | 10         | 100   |
|       |                                       |          | Total Cost | 10014 |

# **1.7 FUTURE SCOPE**

The saline level is controlled and monitored using Lora Technology to protect the active living of human lives. The proposed work could be extended with more features using Lora Technology. The extended work is given as:

1. The wireless messages can send to doctors and nurses about the saline droplet rate.

2. Smart health system using Lora technology can be implemented, which gives the information about body temperature, blood pressure, heart rate and also the pulse rate.



தமிழ்நாடு அறிவியல் தொழில்நுட்ப மாநில மன்றம் TAMIL NADU STATE COUNCIL FOR SCIENCE AND TECHNOLOGY (Established by Government of Tamilnadu) Directorate of Technical Education Campus, Chennai – 600 025 Ph : 044-22301428, Telefax : 044-22301552 www.tanscst.nic.in

)r R Srinivasan, M.Sc., Ph.D., F.I.C.S., M.A.C.S.(USA)., /lember Secretary

#### r.No.TNSCST/SPS/2021-2022/

11.03.2022

The Principal St.Anne's College of Engineering and Technology Suddalore-607 106

Sir/Madam,

0

Sub: TNSCST - Student Project Scheme (2021-2022) - approval intimation-grant release- reg.

\*\*\*\*\*

With respect to the above scheme, the list of projects approved by the State Council is enclosed along with erms and conditions. You are requested to adhere to terms and conditions such as submission of UC and seminar paper in time.

| No | Guide Name and             | Title of the Project            | Students Name  | Project  | Amount |
|----|----------------------------|---------------------------------|----------------|----------|--------|
|    | Institutional Address      |                                 |                | Code     |        |
| 1  | Dr.S.Anita                 | Saline level monitoring system  | R.Sineka,      | EEE-1418 | 7500/- |
| /  | Associate Professor,       | using LoRa technology           | R.Preethi,     |          |        |
| V  | Department of ECE          |                                 | G.Parameswari, |          |        |
|    | St.Anne's College of       |                                 | S.Krishna      |          |        |
| •  | Engineering and            |                                 | Dharshini      |          |        |
|    | Technology                 |                                 |                |          |        |
|    | Cuddalore-607 106          |                                 |                |          |        |
| 2  | Mr.K.Shanmuga Elango       | Electrical Discharge Coating Of | R.Arun Prakash | EME-063  | 7500/- |
|    | Associate Professor, Dept. | Aluminium Alloy Using           | J.Arokia Tony  |          |        |
|    | of Mechanical Engineering  | WS2/Cu Green Compact            | Play           |          |        |
|    | St.Anne's College of       | Electrode                       |                |          |        |
|    | Engineering and            |                                 |                |          |        |
|    | Technology                 |                                 |                |          |        |
|    | Cuddalore-607 106          |                                 |                |          |        |

Herewith enclosed the cheque for the approved grant and disburse the grant to the concerned students through the guides at the earliest.

Kindly send the utilisation certificate (format enclosed) and seminar paper (Ref.T&C-No.5&6) on completion of the project.

Thanking you,

Yours faithfully,

Member Secretary

Encl: a) Terms & Conditions (T&C)

- b) Format of Utilisation Certificate (UC)
- c) Cheque for Rs. 15,000/- No:409456 dt:11.03.2022

Copy to: The individual guides

# TAMILNADU STATE COUNCIL FOR SCIENCE AND TECHNOLOGY DOTE Campus. Chennal 600 025

# STUDENT PROJECT SCHEME 2021-2022 UTILISATION CERTIFICATE

## (TWO COPIES)

1. Name of the guide and address

2. Name of the student(s)

DV.S. ANITA ASPIECE St. Annis Colly of Engl & Tech. Panoruti: R. Sineka, R. Prieti, G. Paramiswoon S. Krishing dhorshini

3. Title of the project

Saline herel Monitoring System using LoRa Technology

4. Project code

EEE-1418

It is certified that a sum of Rs. **7**, **S**, **e**, **e** (Rupees ) Sanctioned by the council for carrying out above mentioned student project has been utilized for the purpose for which it was sanctioned and sum of Rs. **0**.....remaining unutilized is refunded.

1

Signature of the HOD

Signature of the REGISTRAR/PRINCIPAL/DEAN With SEALS, M.E., Ph.D. Principal, SLAnne's College of Engineering & Technology ANGUCHETTYPALAYAM, Siruvathur-(Post), Panruti-17 Cuidatore-(Dist), Pin: 607

ignature of the guide

# SALINE LEVEL MONITORING SYSTEM USING LORA TECHNOLOGY R. Sineka, R. Preethi, G. Parameswari, S. Krishna Dharshini

Department of Electronics and Communication Engineering, St. Anne's College of Engineering and Technology, Panruti-607 106

### Abstract

The primary objective of the present invention is to control the saline bottle automatically using Arduino and LoRa (Long Range) Technology. The proposed work uses LoRa device which is a low power wide area network that removes the barrier of internet requirement and also transmits the data wirelessly at a distance of 10KM with high accuracy. The load sensor is used to monitor the weight of the saline bottle continuously to overcome the inaccurate measurement using ultrasonic sensors and IR sensors. When the saline level reaches to a threshold limit (10% of saline or 100mL) it automatically switches off the saline flow with the help of the solenoid valve connected to the saline tube and the notification is sent to the person in charge with the help of Lora Module, LCD and Buzzer. Hence, the saline level monitoring using LoRa technology aids the doctors and nurses in the medical sectors.

### Introduction

As the world population grows, the need for health care also increases. In recent years, progress in medical care has been rapid in combination of advanced field of engineering like sensors and microcontrollers. One of the recent technologies of engineering is IoT (internet of things). IoT is a technology aimed to communicate between computer to human and computer to computer over a network without any interaction. A new wireless IoT protocol called LoRa (long range) technology is adapted to solve the issues of natural resource reduction, energy management, infrastructure efficiency, pollution control, and disaster prevention. LoRa is a long-range communication protocol that was developed by Semtech.

The LoRa WAN is a standard for interoperability designed by LoRa Alliance and it is otherwise called as low power wide area network (LP-WAN). It has been applied in health care now a days. In health care, monitoring saline level is a challenging task for the care taker, relatives and nurses in the hospital as it needs to check continuously. If it fails the blood cells flow reverse to the bottle. This leads to the death of the human being. Hence, a smart system is developed using Bluetooth, GSM and IoT which measure the saline level. The intimation is given to the caretaker when the level reaches to 70ml and below 70ml through LED and buzzer, hence reduce the risk of using saline bottle. Though it reduces the risk of using saline bottle, it suffers by short range communication, power requirements. This problem could be overcome by LoRa technology for monitoring saline levels.

## Motivation

- When saline is catered to the patients, it has to be monitored by a doctor, a caretaker, or a nurse. But due to the busy schedule, negligence and inattentiveness of doctor or nurse in monitoring the saline level leads to critical condition like reverse flow of patients' blood into the saline tube. This critical condition harm the patient too highly and even leads to death in many hospitals. In order to reduce the death rate a smart system must be implemented to monitor the saline level continuously.
- The existing smart system uses Bluetooth, GSM and IoT for monitoring saline level which suffer by the barriers of internet and high-power requirements. These barriers are removed by using LoRa technology.

#### **Materials and Methods**

The present invention provides a method to control the saline bottle automatically using microcontroller and transmit the saline level wirelessly using LoRa technology. Our system uses LoRa device, which is a low power wide area network that removes the barrier of internet requirement and also can transmit the data wirelessly at a distance of 10KM. It offers wide area with low power and offers high accuracy even in the remote area where the internet is not available. The load sensor is used to monitor the weight of the saline bottle continuously. When the saline level reaches to a threshold limit (10% of saline or 100mL) it automatically switches off the saline flow with the help of the solenoid valve connected to the saline tube and the notification is sent to the person in charge with the help of the Lora Module, LCD and Buzzer. **Working** 

The module consists of transmitter and receiver section where the saline level is monitored continuously and controlled automatically. The saline level information of the transmitter is sent to the receiver through which the care taker receives the notification. The transmitter consists of Arduino board, saline bottle, load cell relay, buzzer, antenna and Lora module. The load cell is connected with saline bottle with the HX711 amplifier. The HX711 consists of an amplifier and a 24-bit high precision analog-to-digital convertor for weighing the saline bottle. In addition, it is used as a breakout board to integrate with Arduino controller to read the load cell easily which measures the weight. When the weight of the saline is reduced to 750ml then the microcontroller will make the buzzer on for two times. When the weight is reached to 500ml the buzzer will be on for 3 times and when it reaches to 250ml buzzer will be on for 5 times. Finally, when the level is critical (ie.100ml), the relay which is connected to saline tube will make the saline valve off to avoid the reverse flow of the blood to the saline bottle and the buzzer will on continuously. All these transmitter information is sent to the receiver through LoRa module (RA-02).

The transmitted information will be received by the receiver LoRa module (RA-02). The receiver module will be placed in the doctor/ nurse cabin. The data is given to the Arduino board and that could be viewed by 16x2 LCD module. The LCD module is connected with Arduino through I<sup>2</sup>C (Inter-Integrated circuit) where it needs only two wires to connect with LCD.

## **Result and Discussion**

The present smart system is designed to monitor the saline level continuously using Lora technology where the data transmission is reliant on secure networks with wide reach around 10KM radius and also consumes low power when compared with other networks. The load sensor reads the weight of the saline bottle. When the saline bottle level reaches to 750ml, 500ml and 250 ml the buzzer will be on for 2, 3 and 5 times respectively. When it reaches to critical level (100ml) the buzzer will be on and off continuously. The system will be much advantageous at night when the nurse does not check the saline level continuously. When saline reaches to the critical level, the alert message will be sent to the doctor or nurse, and it also pinches the saline pipe to stop the reverse flow of saline. It will be helpful in urban as well as rural areas where the human power and internet facility is inadequate. The system is automatic, reliable, cost effective and more convenient to use.

### Conclusion

The saline level monitoring using LoRa technology system is implemented to aid the doctors and nurses in the medical sectors. Different levels of saline are monitored and controlled when the saline level reaches to critical to avoid reverse flow of blood to the bottle to save the human lives.

Guide: Dr. S. Anita, Associate Professor, Department of ECE, St. Anne's College of

# ANNA UNIVERSITY:: CHENNAI 600 025

# **BONAFIDE CERTIFICATE**

Certified that this project report "SALINE LEVEL MONITORING SYSTEM USING LORA TECHNOLOGY" is the bonafide work of "G. PARAMESWARI (422118106007), S. KRISHNADHARSHINI (422118106303), R. PREETHI (422118106009)" who carried out the project work under my supervision.

Dr. Sr. S. ANITA, M. Tech, Ph. D., HEAD OF THE DEPARTMENT Professor Electronics and Communication Engineering St. Anne's College of Engg & Tech. Anguchettypalayam, Panruti-607106

SIGNATURE 13/6/22

MR. S.BALABASKER SUPERVISOR

Assistant Professor Electronics and Communication Engineering St. Anne's College of Engg & Tech. Anguchettypalayam, Panruti-607106

Submitted for the ANNA UNIVERSITY examination held on 2016.22

Feld 22

Br. J. . fresholn

EXTERNAL EXAMINER



# TAMILNADU STATE COUNCIL FOR SCIENCE AND TECHNOLOGY



GOVERNMENT OF TAMILNADU

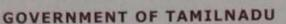
# CERTIFICATE

This is to certify that the project entitled "Saline Level Monitoring ..... Lord Tech." sponsored by the Council under the sector Electrical, Electronics & comcarried out and presented by R. Sineka, St. Anne's College of Engg. and Tech., Cuddaloreat the Seminar cum Exhibition of the STUDENT PROJECT SCHEME 2021-2022 held at Excel Engineering College, Komarapalayam -637 303 has won the SECOND Prize for Oral Presentation.

Chennai-600 025 26.11.2022 DR.R.SRINIVASAN Member Secretary



# TAMILNADU STATE COUNCIL FOR SCIENCE AND TECHNOLOGY



# CERTIFICATE

This is to certify that Ms. R. Sineka, St. Anne's College of Engineering and Technology, Cuddalore - 607 106 has successfully completed the project titled "Saline level monitoring system using LoRa technology" in the Sector ELECTRICAL AND ELECTRONICS ENGINEERING under STUDENT PROJECTS SCHEME sponsored by the Council during the academic year 2021-2022.

Chennai-600 025 25.11.2022 No.EEE-1418/2022 DR.R.SRINIVASAN Member Secretary



1. Name of the Student(s) One valid e-mail id

:1.R.ARUN PRAKASH, 2.J.AROKIA TONY PLAY, 3.A.VIGNESH KUMAR, e-mail id: arunprakash4944@gmail.com

Name of the Guide

2. Department/Designation Institutional Address Phone No. & Mobile No. : Mr. K.SHANMUGA ELANGO, M.TECH.,

Associate Professor/MECHANICAL Mobile: 7094909711 St. Anne's College of Engineering & Technology, Anguchettypalayam, Panruti - 607110

3. Project Title

: Electrical Discharge Coating Of Aluminium Alloy Using WS<sub>2</sub>/Cu Green Compact Electrode

4.Sector in which your Project Proposal is to be considered

: Engineering & Technology

5. Project Details

: Attached separately with this form

6.Has a similar project been carried out in your college/elsewhere? If so furnish details of the previous project and highlight the improvements suggested in the present one.

CERTIFICATE

This is to certify that Mr.R.ARUNPRAKASH,Mr.J.AROKIATONYPLAY, and A.VIGNESHKUMAR, is a bonafide final year student of U.G. Engineering of our college and it is also certified that two copies of utilization certificate and final report along with seminar paper will be sent to the Council after completion of the project by the end of April 2022.

Signatu

Signature of the Philipal/ Dr. AlgaROMIMBASSi Milor Ph.D., Principal, StAnne's College of Engineering & Technology ANGUCHETTYPALAYAM, Sirevethur-(Fost), Parreti-(T.k), Cuddalore-(Dist), Pin: 607 110.



PROPOSAL FOR THE GRANT

of



# **STUDENT PROJECT SCHEME (TNSCST)**

on

# "Electrical discharge coating of Aluminum Alloy using Ws<sub>2</sub>/Cu Green Compact Electrode"

Submitted to

TAMILNADU STATE COUNCIL FOR SCIENCE AND TECHNOLOGY DOTE CAMPUS,

CHENNAI - 600 025.

Submitted by

# R.ARUN PRAKASH J.AROKIA TONY PLAY A.VIGNESH KUMAR

**Department of Mechanical Engineering** 





**College of Engineering and technology** 

(An ISO 9001:2015 Certified Institution) Approved by AICTE New Delhi & Affiliated to Anna University Chennai Anguchettypalayam, Panruti Taluk, Cuddalore –607 106, Tamilnadu, India 1. Name of the Student(s) One valid e-mail id

:1.R.ARUN PRAKASH, 2.J.AROKIA TONY PLAY, 3.A.VIGNESH KUMAR, e-mail id: arunprakash4944@gmail.com

Name of the Guide

2. Department/Designation Institutional Address Phone No. & Mobile No. : Mr. K.SHANMUGA ELANGO, M.TECH.,

Associate Professor/MECHANICAL Mobile: 7094909711 St. Anne's College of Engineering & Technology, Anguchettypalayam, Panruti - 607110

3. Project Title

: Electrical Discharge Coating Of Aluminium Alloy Using WS<sub>2</sub>/Cu Green Compact Electrode

4.Sector in which your Project Proposal is to be considered

: Engineering & Technology

5. Project Details

: Attached separately with this form

6.Has a similar project been carried out in your college/elsewhere? If so furnish details of the previous project and highlight the improvements suggested in the present one.

CERTIFICATE

This is to certify that Mr.R.ARUNPRAKASH,Mr.J.AROKIATONYPLAY, and A.VIGNESHKUMAR, is a bonafide final year student of U.G. Engineering of our college and it is also certified that two copies of utilization certificate and final report along with seminar paper will be sent to the Council after completion of the project by the end of April 2022.

Signatu

Signature of the Philipal/ Dr. AlgaROMIMBASSi Milor Ph.D., Principal, StAnne's College of Engineering & Technology ANGUCHETTYPALAYAM, Sirevethur-(Fost), Parreti-(T.k), Cuddalore-(Dist), Pin: 607 110.

# **PROJECT DETAILS**

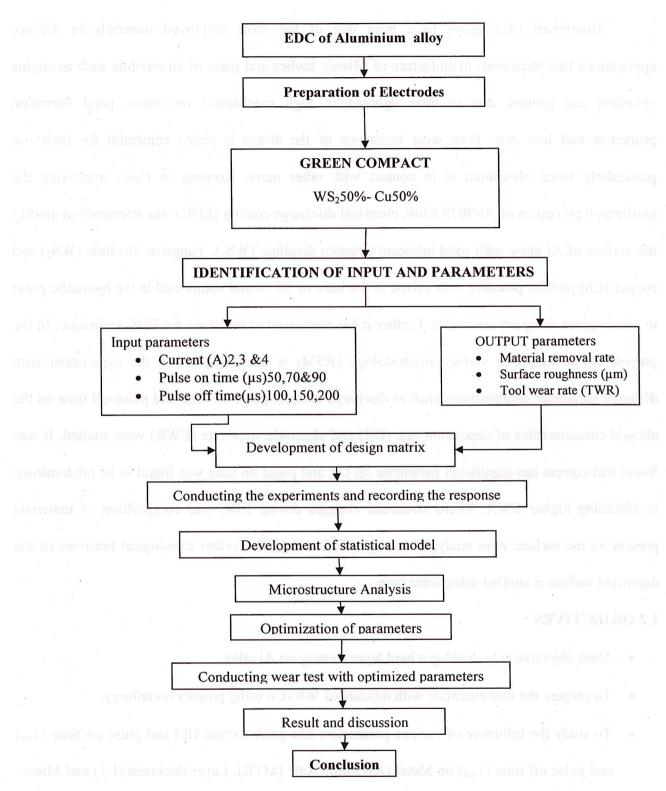
### **1.1 INTRODUCTION**

Aluminium (Al) alloys have been one of the most employed materials in defence applications like torpedoes, manufacture of Missile bodies and parts of automobile such as engine cylinders and pistons, due to their lightweight, high mechanical resistance, good corrosion properties and low cost. Poor wear resistance of the alloys is major constraint for their use particularly when aluminum is in contact with other parts. Keeping in view, improving the antifriction properties of Al-7075 alloy, electrical discharge coating (EDC) was attempted to modify the surface of Al alloy with solid lubricant tungsten disulfide (WS<sub>2</sub>). Tungsten disulfide (WS<sub>2</sub>) and copper (Cu) powder powders were mixed in the ratio of 50:50 and compacted in the hydraulic press to obtain green compact electrodes. Further it has been used as electrode for EDC technique. In the present work, Response surface methodology (RSM) is used to perform the experiment with different parameter combinations such as discharge current, pulse-on time and pulse-off time on the alloyed characteristics of deposition rate (DR) and electrode wear rate (EWR) were studied. It was found that current has significant parameter on DR and pulse on time was found to be predominant in obtaining higher EWR. Micro structural changes during EDC and composition of materials present on the surface were analyzed through SEM and EDS. Further tribological behavior of the deposited surface is studied using wear map.

## **1.2 OBJECTIVES**

- Main objective is to develop a hard layer coating on Al alloy.
- To prepare the tool electrode with mixture of  $WS_2/Cu$  using powder metallurgy.
- To study the influence of various parameters like peak current (Ip) and pulse on time (T<sub>on</sub>) and pulse off time (T<sub>off</sub>) on Metal Deposition Rate (MTR), Layer thickness (LT) and Microhardness
- Evaluate the tribological performance of coated WS<sub>2</sub>+Cu electrodes.

# **1.3 METHODOLOGY**



# 1.4' WORK PLAN

- Work materials to be purchased
- Electrodes to be prepared with various combinations of WS<sub>2</sub>/Cu.
- Experiments have to be conducted.
- Micro-hardness has to be carried out on the deposited layer.
- Micro structure analysis (SEM & EDS) and wear test has to be carried out on the deposited layer.

# **1.5. BUDGET**

| S.No | Component Name                                 | Quantity   | Cost in<br>Rupees |
|------|--|------------|-------------------|
| - 1  | Tungsten disulfide (WS <sub>2</sub> )M powder  | 500g       | 2000              |
| 2    | copper (Cu) powder                             | 500g       | 600               |
| 3    | Electrode manufacturing cost                   | 3 Nos      | 4200              |
| 4    | Aluminium7075 plate(200mmx200mmx6mm)           | 1No        | 450               |
| 5    | Electro discharge coating cost                 | -          | 600               |
| 6    | Testing costs(sem,eds,micro-hardness and wear) |            | 3500              |
|      |  | Total Cost | 11,350            |

# **1.6 FUTURE SCOPE**

Good adhesion between the work surface and the coated layer.

Capability to generate thick layer.

Provide simultaneous coating of multiple materials with different melting points.

### TAMILNADU STATE COUNCIL FOR SCIENCE AND TECHNOLOGY DOTE CAMPUS, CHENNAI - 600 025

# **STUDENT PROJECT SCHEME 2021-2022** UTILISATION CERTIFICATE

#### (TWO COPIES)

1. Name of the guide and address

K. Shanminger Elango ASP/MRCY Sto. Anne's collage of Enggfrein Pannuti

2. Name of the student(s)

in Arokia Tony Play - J. 2. Arun Praxay . R

3. Title of the project

: Electrical Dischange coating of-Aluminium Ailby using WS2/CU Green Compact Electrode,

4. Project code

: EME -063

It is certified that a sum of Rs.7.5.9. (Rupees ) Sanctioned by the council for carrying out above mentioned student project has been utilized for the purpose for which it sanctioned was and sum of Rs. 

Signature of the guide

Signature of the HOD

Signature of the **REGISTRAR/PRINCIPAL/DEAN** Dr.R. AROKIASTASS, M.E., Ph.D., Principal, St.Anns's College of Engineering & Technology. ANGUCHETTYPALAYAM, Siruvathur-(Post), Panruti-(T.k), Cuddalore-(Dist), Pin: 607 110.

## ELECTRICAL DISCHARGE COATING OF ALUMINIUM ALLOY USING WS<sub>2</sub>/CU GREEN COMPACT ELECTRODE

R.Arunprakash and J.Arokiatonyplay Department of Mechanical Engineering, St. Anne's College of Engineering & Technology, Panruti - 607106

#### Abstract

Aluminium (Al) alloys have been one of the most employed materials in defence applications like torpedoes, manufacture of Missile bodies and parts of automobile such as engine cylinders and pistons, due to their lightweight, high mechanical resistance, good corrosion properties and low cost. Poor wear resistance of the alloys is major constraint for their use particularly when aluminum is in contact with other parts. Keeping in view, improving the antifriction properties of Al-7075 alloy, electrical discharge coating (EDC) was attempted to modify the surface of Al alloy with solid lubricant tungsten disulfide (WS<sub>2</sub>). Tungsten disulfide  $(WS_2)$  and copper (Cu) powder powders were mixed in the ratio of 50:50 and compacted in the hydraulic press to obtain green compact electrodes. Further it has been used as electrode for EDC technique. In the present work, Response surface methodology (RSM) is used to perform the experiment with different parameter combinations such as discharge current, pulse-on time and pulse-off time on the alloyed characteristics of deposition rate (DR) and electrode wear rate (EWR) were studied. It was found that current has significant parameter on DR and pulse on time was found to be predominant in obtaining higher EWR. Micro structural changes during EDC and composition of materials present on the surface were analyzed through SEM and EDS. Introduction

Present scenario aluminium alloys have increased rapid espousal in industrial applications because of its unique properties such as light weight and high specific strength, has led to fast replacement of ferrous materials, predominantly in aviation and automobile sectors results in reduction in weight and fuel consumption accompanied by enhanced performance and efficiency. Nevertheless wear resistance of aluminum alloy is very low. Hence surface modification becomes tremendously important to improve the wear resistance and increase the acceptability of aluminum alloy in industrial circumstances. Electrical discharge coating (EDC) is innovative technique used in latest years to modify the surface of alloy metal through electrical discharges in existing electrical discharge machining (EDM)

#### Motivation

The motivation for this project Aluminum is well accepted in the field of automotive and aerospace industries because of its light weight, nevertheless it possesses very low wear resistance. To improve the wear resistance and increase the acceptability of aluminum in industrial scenario, surface modification becomes extremely important.

#### **Materials and Methods**

In this experiment  $WS_2/Cu$  in the proportion of 50:50 wt%, are mixed Proper mixing of the powders is essential for uniformity of the finished product and also uniform composition throughout the mixture volume. Then the mixture was compacted in the 150-ton capacity hydraulic press. The workpiece used in the experiment was Aluminum alloy 7075. Electrical discharge coating (EDC) was accomplished on the surface of an Aluminium alloy7075 with  $WS_2/Cu$  composites prepared die sink EDM (5530EDME) with reverse polarity and immersed in a hydrocarbon dielectric medium.

#### **Result and Discussion**

The deposition rate (DR) increases in an EDC with a high current. This is due to the current's strong sparks melting and vaporizing the electrode material, which is then deposited on the workpiece. Deposition rate (DR) decreases with a high pulse on time, on the other hand. The pulse off time increases clearance of melted debris in the gap, resulting in enhanced ionisation of the dielectric medium and an increase in deposition rate (DR).when current and pulse on time increases Electrode wear rate(EWR) increases, that is mainly due to generation of high temperature and corresponding erosion of powder material from the tool electrode. When the pulse off time is increased, the temperature at the interface rises, promoting carbon formation from dielectric breakdown, which deposits on the electrode's surface and minimises Electrode wear rate (EWR). The presence of W and Cu along with other elements on the coated layer significantly deposited on the base material was confirmed with EDS analysis. XRD was obtained to identify the various compounds formed on the surface of the aluminum specimen.

#### Conclusions

Electric discharge coating (EDC) with WS<sub>2</sub>/Cu green compact powder metallurgical electrode was carried out to modify the surface of 7075Aluminium alloy. Significant amount of material transfer from the electrode to the surface with Influence of controllable EDC parameters current, pulse on time and pulse off time on deposition rate and electrode wear rate have been

studied. From the result it can be concluded that DR increases with current. This is attributed at current initiate the strong sparks which melts and vaporize the electrode material and deposited on the workpiece. Conversely at high pulse on time DR decreases. This is owing to discharges energy for longer duration at high pulse on stimulate the heat at the gap became too high, which removes pre-deposited layer partially along with coating simultaneously. As the pulse off time is raises clearance of melted debris rapidly in the gap leads to ionization of dielectric medium increased results in increase in DR and also microhardness increased with increase in current and pulse on time.

Guide: Mr.K.Shanmuga Elango, Associate Professor, Department of Mechanical Engineering, St. Anne's College of Engineering & Technology, Panruti - 607106

# **ANNA UNIVERSITY: CHENNAI 600 025**

# **BONAFIDE CERTIFICATE**

Certified that this project report "Electrical Discharge Coating Of Aluminium Alloy Using WS2/Cu Green Compact Electrode" is the bonafide work of "AROCKIA TONY PLAY. J", VIGNESH KUMAR. A, ARUN PRAKASH .R" who carried out the project work under my supervision.

SIGNATURE

D R .D. OMMURUGADHASAN HEAD OF THE DEPARTMENT MECHANICAL ST. ANNE'S COLLEGE OF ENGG. & TECH. PANRUTI SIGNATURE Mr. K. SHANMUGA ELANGO, M. Tech., SUPERVISOR ASSOCIATE PROFESSOR ST. ANNE'S COLLEGE OF ENGG. & TECH. PANRUTI

Submitted for the ANNA UNIVERSITY examination held on .2.2. .26. 2 2

INTERNAL EXAMINER

EXTERN EXAMINER

|  | TAMILNAD MERCANTILE BANK LTD., Deposit Receipt   Regd Office : 57, V.E. Road, Thoothukudi - 628 002. (Not Transferable or Negotiable)   PANRUTI B No. 0923980   Received from M/S.THE SECRETARY, ST.ANNES COLLEGE OF   ENGINEERING & TECHNOLOGY   ANGUCHETTYPALAYAM, SIRUVATHUR   PANRUTI   PANRUTI   PANRUTI   PANRUTI  |   |   |   |  |                  |
|--|--|---|---|---|--|------------------|
| TAMILNAD N<br>TAMILNAD N   |  |   |   |   |  |                  |
| TAMILNAD N<br>TAMILNAD N<br>TAMILNAD N   | RCANT Account No. No MER   | ANTLE Amount MILNAD   | Interest rate<br>% P.A.   | Period<br>Months/days   | Start Date   | Maturity Date    |
| TAMILNAD N<br>TAMILNAD N<br>TAMILNAD N<br>TAMILNAD N<br>TAMILNAD N<br>TAMILNAD N   | ERCANTILE BANK I TO TAMILNAD MER<br>ERCANTILE BANK I TO TAMILNAD MER<br>ERCANTILE BANK I TO TAMILNAD MER<br>ERCANTILE BANK I TO TAMILNAD MER<br>REGANTILE BANK I TO TAMILNAD MER   |   | MERCANTILE BAN<br>MERCANTILE BAN<br>MERCANTILE BAN<br>MERCANTILE BAN<br>RCANTILE BAN        |   | BCANTILE BANK LTD<br>RCANTILE BANK LTD<br>91 AN 20-06-<br>RCANTILE BANK LTD<br>RCANTILE BANK LTD |                  |
| TAMILNAD M<br>TAMILNAD M<br>TAMILNAD M<br>TAMILNAD M<br>TAMILNAD M<br>TAMILNAD M   | MERCANTILE BANK LTD TAMILNAD MERCANTILE BANK LTD TAMILY SEE BANK LTD TAMILNAD MERCANTILE BANK LTD TAMIL |   |   |   |  |                  |
| M GAULINA T<br>M GAUL |  | CANTILE BANK LTD TAMILM   |   |   |  |                  |
| TAMILNAD M<br>TAMILNAD M<br>TAMILNAD M<br>TAMILNAD M   | ERCANTILE BANK LTD TAMILNAD MER<br>IERCANTILE BANK LTD TAMILNAD MER<br>IERCANTILE BANK LTD TAMILNAD MER<br>IERCANTILE BANK LTD TAMILNAD MER  | CANTILE BANK LTD TAMILNAD<br>CANTILE BANK LTD TAMILNAD<br>CANTILE BANK LTD TAMILNAD<br>CANTILE BANK LTD TAMILNAD  | MERCANTILE BANK<br>MERCANTILE BANK<br>MERCANTILE BANK<br>MERCANTILE BANK                    |   | amilnad Merca  | ntile Bank Ltd., |
| TAMILNAD N<br>TAMILNAD N<br>TAMILNAD N<br>TAMILNAD N<br>TAMILNAD N<br>TAMILNAD N<br>TAMILNAD N<br>TAMILNAD N<br>TAMILNAD N<br>TAMILNAD N   | ERCANTILE BANK LTD TAMILNAD MER<br>IERCANTILE BANK LTD TAMILNAD MER<br>IERCANTILE BANK LTD TAMILNAD MER<br>IERCANTILE BANK LTD TAMILNAD MER<br>IERCANTILE BANK LTD TAMILNAD MER  | CANTILE BANK LTD TAMILNAD<br>CANTILE BANK LTD TAMILNAD<br>CANTILE BANK LTD TAMILNAD<br>CANTILE BANK LTD TAMILNAD<br>CANTILE BANK LTD TAMILNAD<br>Entered by | MERCANTILE BANK<br>MERCANTILE BANK<br>MERCANTILE BANK<br>MERCANTILE BANK<br>MERCANTILE BANK | LTD TAMILNAD ME<br>LTD TAMILNAD ME<br>LTD TAMILNAD ME<br>LTD TAMILNAD ME<br>LTD TAMILNAD ME | A.T. BO  | lasunda          |